### ELLIPSE COLLECTION

Space has changed: rooms are transformed, re-adapted, revolutionized. We moved in a new direction in interpreting home furnishing with an idea of modular elements.

Ellipse: a dynamic collection, in line with current trends, with the capacity of interpreting the need of now and the future. A continental taste with Italian essence. A contemporary style fitting in with tradition.

Ellipse represents the fusion between modern design and classical elements.

Cabinets in Cherry or Wengé, in a collection of essential charm designed by Sevensedie.





## COLLECTION

ELLIPSE We have a history and tradition. We have the experience of those who have been in this industry for cordingly to criteria of componibility and custoover forty years. We are a furniture manufacture, mization, aspiring to change the concept of space. yet we don't stop here. We want to go further, introducing in our industry ments, adaptable to suit the different taste, that the most modern concepts. Nowadays, furnishing and interior design have different needs compared to the past, new and evolved contemporary the predominance of Cherry wood and metal eleideas. The structures - and so the individuals want to show the uniqueness. They want to transfer emotions by showing their a wide choice of finishes, always the trademark own essence. But they also want to look at any of all Sevensedie products. A wide range of soluemerging trends to reflect on something better, tions to satisfy in the best possible way specific pursuing beauty.

# ELLIPSE IS THE NEW COLLECTION BY SEVENSEDIE, A LINK BETWEEN CONTEMPORARY AND CLASSIC WITH AN ESSENTIAL SOUL.



With Ellipse Sevensedie transforms furniture ac-

Items that can be suitable to different enviroaccompany eachother in different but always original solutions. A strong emphasis on quality, with ments assembled with Italian craftsmanship.

Not forgetting the great attention to detail with requirements of the client.



# EII PS E

COLLECTION

### INDEX

\_

ENTRANCE	7
LIVING	11
DINING	35
SITTING	63
OFFICE	71
BEDROOM	87
RECAP	109



## ENTRANCE


\_

# SIMPLY Elegant

A glimpse of the "Diletta" armchair positioned next to the modern lines of the "Gauss" console. In contrast a mirror of classic inspiration. A secluded corner, conveying a refined ambience filled with modern elements. ENTRANCE

# THE PRESTIGE OF MINIMALISM

Straight lines crossing at the base and running along the sides of the "Klepsidra" console, playing on the combination between metal and wood enriches its modern structure. Next to it the "Arianna" armchair, neat in design, a solution in which the essential is at the forefront.





### LIVING

\_

# COMFORT IN THE LIVING AREA

In a home the area for relaxing should be furnished with adequate elements. In this living zone, the Ellipse elements alternate rich materials and contemporary shapes, giving the room a feel of personality and exclusivity. Soft furnishings have an important role, with a wide choice of fabrics, upholstery details and colors. The possibility of customization is one of the main characteristics of this collection. L I V I N G —

# FOCUS ON THE CORE OF THE HOME

A general view of a living zone. We are conquered by the "Lixis" sofa with an elegant and modern buttoned back combined with the classic "Irene" armchair in tufted back.

The "Trio" small tables with a slim metal base highlight the center of the room; while in the background the bookcase is softened by the doors elliptic decoration.





ELLIPSE

### LIVING

\_

# A MASTERPIECE SOFA

"Lixis" is a sofa that combines the contemporary lines with a sitting experience of absolute comfort. The unique buttoned backrest is a distinguished feature. Elegant cushions in different colors are there to refine this unique piece.







### LIVING

\_


# FLOWING AND CONTINUITY

A study with a modular bookcase, elements in Cherry wood can be placed next to each other in continuity. In the context the two door Ellipse display cabinet with the distinctive elliptical doors motif, harmonizing the composition.





20







### LIVING

\_

# GRACE AND COLOR

Sofa and "Irene" armchairs with Beech wood structure. The blue fabric gives the room its accent color. The modern "Trio" table at the center, with the exquisite thin and minimal metal base. The light marble top light up the space.

### L I V I N G —

# CREATIVITY AND IMAGINATION

The elegantly crossed back legs are the key feature of the exquisite "Miami" armchair. Revisiting and redesigning an existing armchair to add character to an everlasting piece.













# STYLE DETAILS

Main distinctive Ellipse details: the waving woodwork and the metal inserts. Important features running throughout the entire collection, binding elements to one another in all the possible combinations. The distinctive groove enriching the design. The metal insert refine and add light to the feet.

# TASTE AND INSPIRATION

The Cherry veneer table, surrounded by the "Olimpia" armchairs with a magnificent tufted back upholstery. Ornamental handles on the back of the chair, a design solution by Sevensedie. Completing the room setting, finally, "Ellipse" sideboard and the display cabinets.






















# THE CHARME OF GEOMETRY

"Ellipse" sideboard in Cherry finish. An element of modern style, which joins the shape and the grain of the wood. Gold plated knobs and handles stand out on the warm color of the Cherry wood.





### DINNING

\_

# AN ELEGANT COMBINATION

Elements from different collections are often combined to create exclusive interiors. The elegant composition of "Ellipse" sideboard together the "Ermione" table and the "Svezia" chair is a perfect example of this. Few elements for a magnificent room set.





# THE BEAUTY OF SIMPLICITY

Simple lines, for an elegant 2 door sideboard. A few little details as the chrome tip legs and the exclusive ornamental handles give a touch of class to this exclusive piece. The profiles with the wave design, key element of "Ellipse" collection, make this piece beautiful and unique.






# A STYLISH FUSION


Components from different collections gets combined to create fashionable interiors. The sophisticated composition of "Ellipse" 9 drawers sideboard together the "Look" table and the "Norvegia" chair is a perfect example of this. Few elements for a superlative dining set.











### DINNING

\_

# EXPRESSION OF GEOMETRY

"Ellipse" chest of drawers is an exquisite element. At once simple and unique, veneered in Cherry and presented in a rich dark finish. A few little details as the beautiful knobs and the chrome tip legs is all is needed to make this piece really special.



S I T T I N G \_

# FOCUS ON TWO MASTERPIECES

The Cherry wood TV cabinet frames the screen as if it was a painting. To complete the composition, the TV base with two doors on which the elliptic motif stand out to breach the unswerving design. The waving wood edges at the top and at the bottom create a connection with the TV frame giving a feeling of continuity. S I T T I N G —

# A GLIMPSE OF OPULENT SOBRIETY

In the sitting area we see the "Lixis" sofa with armchairs, presenting a choice of colors that gives vibrant look and originality.









S I T T I N G —

# AN UNMISTAKABLE STYLE

The "Klespidra" console with double shelves is an exclusive project from our designers. The slender construction enhances the brightness of the metal. In this solution, the Wengé shelves are in contrast with the modern metal frame.





OFFICE

# THE STUDY REFLECTS WHO RESIDES

Ellipse office area is not just a work station. It's an environment where beauty embraces functionality, where every element has its' own reason to be and is rich in personality. Cabinets studied for the function they have to absolve but also to convey an exclusive and unmistakable look. The office furnished with Ellipse carries a unique character. Many different elements and finishes that can all be customized to achieve the exclusive desired look.

## THE PERFECT CONNECTION BETWEEN FUNCTIONALITY AND STYLE

An inspiration for an office with the prestigious "Look" desk with chromed tip legs completed with the "Svezia" chairs upholstered in a light fabric. The corner bookcase combination showing the strength of this collection, versatility and functionality.





\_

## AUSTERE DESIGN WITH LUXURY DETAILS

The real office centerpiece is the "Look" desk. A series of elegant horizontal incisions add grace to the desk's lines. Chromed tip legs and Nabuk top, rich details for an elegant masterpiece.











## A MOMENT OF PRIVACY

The study is a space of comfort, relax and meditation. In this private zone the "Dorotea" armchair and sofa around the "Kylindo" table create a separate welcoming space with elegant and sober tones.





\_

## THE COLOR TO CHANGE THE SCHEMES

"Dorotea" armchair and sofa are very comfortable thanks to the large seating and to the superior quality of upholstery. A wide choice of fabrics makes them perfect to any taste.

## MANY SOLUTIONS FOR EVERY TASTE

Sevensedie products are well known for being highly customizable, offering therefore a wide range of solutions. The small table "Klepsidra", for example, offers the possibility to insert different kinds of marble tops on a metal frame available in five different modern metal colors.





BEDROOM

## BEDROOM, RELAX IN HARMONY

Ellipse collection aims to create enchanting environments considering modern and contemporary tastes. The elements of the room merge into lines of purity, innovation and style. Precious materials find substance in sleek shapes, prestigious finishes are embedded in elements of essential design. The bedroom becomes, therefore, an enchanted space. B E D R O O M \_\_

## INTIMACY AND COMFORT

A bedroom that leaves nothing to chance, in which every element is needed and where there is no room for the superfluous. The key element is certainly the "Fold" bed with classic capitonné headboard. The elegant bedside tables, dresser and armchair make this composition really special.





### BEDROOM

\_


## FUSION OF METAL AND WOOD

"Klepsidra" bedside cabinet is a modern solution for the bedroom. Its particular design combines the metal frame with a Cherry drawer top where the wood grain pattern is free to stand out. The particular intersection of the metal base is a distinctive feature, which makes this element absolutely unique in its kind. BEDROOM

\_

## ELEGANT MODERNITY

The chest of drawers in cherry finish is a practical solution and, above all, of great contemporary taste. The "King" armchair contrasts the color of the upholstery with the Wengé finish of the legs. The "Trio" table features a Light Emperador marble top.





### B E D R O O M —

## TOTAL CUSTOMIZATION

Ellipse is a collection that focuses on the concepts of modularity and quality. This is why the various elements can be combined in original, charming and unique solutions.

### B E D R O O M \_\_

## THE RETURN TO WOOD

In Ellipse there is study and style. Keeping a sober content, the elements feature refined details. The beautiful wood grain inspiring the precious woodwork. The metal knob adds a touch of light.





### BEDROOM

\_

## A MOMENT For you

A dressing table in modern design, with its sinuous center and an essential structure. The shape is light and elegant, legs decorated by a series of parallel grooves ending with a gold plated metal tip. B E D R O O M \_\_

## ELEGANCE AND PERSONALITY

A unique bedroom with a distinct personality. The main element is the "Victoria" double bed, sober design and straight lines, key features of Ellipse collection. The "Victoria" bed is presented with a contemporary 2 drawers bedside cabinet, embellish by the wave profile characteristic of the collection. In alternative, a more modern single drawer night table enriched with gold plated metal tip legs, can be paired with the exclusive "Victoria" bed.



100












104



B E D R O O M \_\_

## YOUR PLEASURE

Sevensedie has chosen to work with many alternative materials and finishes, making each product customizable. With Ellipse, the customer can furnish his space to its own unique taste.



COLLECTION

### RECAP

\_

S







2 DOORS SIDEBOARD

Art. 00CR356 Finish: O6 - English mahogany - cat. ZB Standard: metal tip legs included W. 152 D. 59 H. 91

2 DOORS SIDEBOARD

Art. 00CR357 Finish: P3 - Moka - cat. ZA W. 152 D. 59 H. 91

Art. 00CR353



2 DOOR GLASS CASE

Art. 00VE350 W. 111 D. 42 H. 221



9 DRAWERS SIDEBOARD

Art. 00CO351 Finish: O6 - English mahogany - cat.ZB Standard: metal tip legs included W. 228 D. 53 H. 96



2 DOORS SIDEBOARD WITH DRAWERS

Art. 00CO352 Finish: MC - Modern cherry - cat. ZE Standard: metal tip legs included W. 228 D. 53 H. 91

ELLIPSE

S



SIDEBOARD

Finish: MC - Modern cherry - Cat. ZE W. 220 D. 55 H. 85



Art. 00CR352 Finish: MC - Modern cherry - Cat. ZE W. 220 D. 55 H. 85

Finish: MC - Modern cherry - Cat. ZE Standard: Metal tips leg



2 DOORS DISPLAY CABINET GLASS SIDE PANELS

Art. 00VE353 Finish: MC - Modern cherry - Cat. ZE Standard: Metal tips leg W. 111 D. 42 H. 221

S



2 DOORS GLASS CUPBOARD

Art. 00VE353 Finish: O6 - English mahogany - cat. ZB Standard: metal tip legs included W. 111 D. 42 H. 221



3 DOORS GLASS CUPBOARD

#### Art. 00VE355

Finish: P3 - Moka - cat. ZA Standard: metal tip legs included Optional: mirror back not included W. 167 D. 42 H. 221



RIGHT OPENING GLASS CUPBOARD

Art. 00VE354 Finish: P3 - Moka - cat. ZA Standard: metal tip legs included Optional: mirror back not included W. 70 D. 48 H. 221



LEFT OPENING GLASS CUPBOARD

### Art. 00VE356

Finish: P3 - Moka - cat. ZA Standard: metal tip legs included Optional: mirror back not included W. 70 D. 48 H. 221



BOOKCASE

Art. 00LB350



Art. 00LB351

ELLIPSE

S

Finish: WE - Wengé - Cat. ZE Standard: Metal tips leg W. 111 D. 42 H. 221

Finish: WE - Wengé - Cat. ZE Standard: Metal tips leg W. 111 D. 42 H. 221



OPEN BOOKCASE

Art. 00LB352 Finish: WE - Wengé - Cat. ZE Standard: Metal tips leg W. 111 D. 42 H. 221



BOOKCASE

Art. 00LB355 Finish: WE - Wengé - Cat. ZE Standard: Metal tips leg W. 70 D. 42 H. 221

S



LEFT OPENING GLASS CASE

Art. 00VE351 Finish: MC - Modern cherry - Cat. ZE Standard: Metal tips leg W. 70 D. 42 H. 221



RIGHT OPENING GLASS CASE

Art. 00VE352 Finish: MC - Modern cherry - Cat. ZE Standard: Metal tips leg W. 70 D. 42 H. 221



LEFT OPENING BOOKCASE

Art. 00LB353 Finish: WE - Wengé - Cat. ZE Standard: Metal tips leg W. 70 D. 42 H. 221



RIGHT OPENING BOOKCASE

Art. 00LB354 Finish: WE - Wengé - Cat. ZE Standard: Metal tips leg W. 70 D. 42 H. 221





LOOK TABLE

Art. 00TA402



S





Finish: WE - Wengé - Cat. ZE Standard: Metal tips leg

DINING TABLE

Art. 00TA350 Finish: MC - Modern cherry - Cat. ZE Standard: Extensions 2 x 50 cm included Metal tips leg: Gold plated W. 222 D. 112 H. 78

Finish: O6 - English mahogany - cat. ZB Standard: Extensions 2 x 50 cm included Optional: Metal tip legs not included W. 220 D. 110 H. 80



#### Art. 00TA401

Finish: WE - Wengé - cat. ZE Standard: Extensions 2 x 50 cm included Optional: Metal tip legs not included W. 220 D. 110 H. 80





#### GAUSS TABLE

Art. 00TA411 Finish: NE - Shiny black - cat. ZD Standard: Extensions 2 x 50 cm and Metal insert included W. 240 D. 120 H. 79



ERMIONE TABLE

Art. 00TA489 Finish: P3 - Moka - cat. ZA Standard: Lazy Susan diam. cm.70 included W. 160 D. 160 H. 84



Art. 0414A W. 63 D. 70 H. 102



OLIMPIA SMALL ARMCHAIR

#### Art. 0410A

Finish: MC - Modern cherry - Cat. ZE Upholstery: Fabric ACW - Cat. A Trimmings: D – Brassplated nails Standard: Tufted back included W. 60 D. 63,5 H. 92



OLIMPIA CHAIR

#### Art. 0410S

Finish: P3 - Moka - Cat. ZA Upholstery: Fabric AS7 - Cat. A Trimmings: F – Shaded nails Standard: Tufted back included W. 55 D. 60 H. 92



### Art. 0328A

ELLIPSE

S

### CALIPSO SMALL ARMCHAIR

Finish: N1 - Satin black - Cat. ZC Upholstery: Fabric DAK - Cat. D Trimmings: H – Double welt Optional: Tufted back not included



#### CALIPSO CHAIR

Art. 0414S Finish: SG - Spring grey - Cat. ZD Upholstery: Fabric BXS - Cat. B Trimmings: J – Silver nails Optional: Chrome tip legs not included W. 49 D. 59 H. 97,5



#### FINLANDIA ARMCHAIR

Finish: O6 - English mahogany - cat. ZB Upholstery: Fabric MA3 – Cat. C Trimming: Self piping W. 56 D. 64 H. 91 SH. 50 AH. 67



#### NORVEGIA CHAIR

### Art. 0526S

Finish: WE - Wengé - Cat. ZE Upholstery: Fabric AC9 - Cat. A Trimmings: Self piping W. 49 D. 59 H. 91

S



#### LOOK DESK

Art.00ST4001 Finish: WE - Wengé - Cat. ZE Lined insert: Fabric AC9 – Cat. A Metal tips leg: Chrome W. 129,5 D. 71,5 H. 79



#### LOOK DESK

Art. 00ST4002 Finish: WE - Wengé - Cat. ZE Lined inserts: Fabric A8R – Cat. A Metal tips leg: Chrome W. 133,8 D. 72 H. 91,5



Art. 0324A W. 63 D. 62,5 H. 95



AMINA SWIVEL CHAIR

#### Art. 0634S

Finish: WE - Wengé - Cat. ZE Upholstery: Fabric AC9 - Cat. A Trimmings: Self piping Standard: Adjustable seat height from 51,5 cm to 65 cm W. 64 D. 62 H. 90



AMINA CHAIR

#### Art. 0434S

Finish: P3 - Moka - Cat. ZA Upholstery: Combination J07 M83+E98 - Cat. D Trimmings: Self piping W. 53,5 D. 60 H. 90



Art. 0450A

ELLIPSE

S

### ARIANNA SMALL ARMCHAIR

Finish: MC - Modern cherry - Cat. ZE Upholstery: Fabric LJL - Cat. B Trimmings: D – Brassplated nails Standard: Round handle on the back included Optional: Tufted back not included



### ARIANNA CHAIR

#### Art. 0324S

Finish: WE - Wengé - Cat. ZE Upholstery: Fabric DAH - Cat. D Trimmings: F – Shaded nails Standard: Round handle on the back included Optional: Tufted back not included W. 46 D. 56 H. 95

#### QUEEN SMALL ARMCHAIR

Finish: WE - Wengé - Cat. ZE Upholstery: Fabric BBU - Cat. B Trimmings: Self piping Standard: Tufted back included W. 80 D. 70 H. 110



#### QUEEN CHAIR

#### Art. 0450S

Finish: C4 - Cherry - Cat. ZA Upholstery: Fabric DAG - Cat. D Trimmings: Self piping Standard: Tufted back included W. 58 D. 66 H. 110

S



#### SVEZIA CHAIR

### Art. 0326S

Finish: WE - Wengé - Cat. ZE Upholstery: Fabric BWQ - Cat. B Trimmings: Self piping W. 60 D. 50 H. 91



QUEEN ARMCHAIR

#### Art. 9450P

Finish: P3 - Moka - Cat. ZA Upholstery: Fabric L5W - Cat. B Trimmings: Self piping Standard: Tufted back included W. 79 D. 80 H. 119



KING ARMCHAIR

### Art. 9453P Finish: WE - Wengé - Cat. ZE Upholstery: Fabric ABU - Cat. A Trimmings: Self piping W. 79 D. 74 H. 81



MIAMI ARMCHAIR

#### Art. 0551P

Finish: P3 - Moka - cat. ZA Upholstery: Fabric ANS – Cat. A Trimming: Self piping Standard: Tufted back included W. 77 D. 72 H. 86 SH. 44



# Art. 0451P W. 77 D. 72 H. 86



Art. 0595P W. 72 D. 85 H. 89 ELLIPSE

8



#### **IRENE ARMCHAIR**

Finish: MC - Modern cherry - Cat. ZE Upholstery: Fabric LFS - Cat. B Trimmings: Self piping Standard: Tufted back included

#### **IRENE 2 SEATER SOFA**

Art. 0451D Finish: MC - Modern cherry - Cat. ZE Upholstery: Fabric LJK - Cat. B Trimmings: Self piping Standard: Tufted back included W. 142 D. 72 H. 86



#### DOROTEA ARMCHAIR

Finish: P3 - Moka - Cat. ZA Upholstery: Fabric M4Z - Cat. C Trimmings: Self piping Standard: Loose cushion included

#### DOROTEA 2 SEATER SOFA

#### Art. 0595D

Finish: WE - Wengé - Cat. ZE Upholstery: Fabric ACZ - Cat. A Trimmings: Self piping Standard: Loose cushion included W. 132 D. 84 H. 89

S



KYLINDO COFFEE TABLE

Art. 00TA219 Finish: WE - Wengé - Cat. ZE W. 90 D. 90 H. 45,5



KYLINDO LAMP TABLE

Art. 00TA119 Finish: P3 - Moka - Cat. ZA W. 61 D. 61 H. 61,5



Art. 9452P Finish: MC - Modern cherry - Cat. ZE Upholstery: Fabric AD3 - Cat. A Trimmings: Self piping Standard: Buttons on the back included W. 95 D. 80 H. 80



KLEPSIDRA COFFEE TABLE

Art. 00TA145M Marble top: Carrara white Metal base: Chrome W. 130 D. 80 H. 40



KLEPSIDRA LAMP TABLE

Art. 00TA144M Marble top: Marquinia black Metal base: Chrome W. 55 D. 47 H. 60



LIXIS OTTOMAN

Art. 94520 W. 96 D. 81 H. 51 ELLIPSE

S



### LIXIS ARMCHAIR



LIXIS 3 SEATER SOFA

#### Art. 9452E

Finish: MC - Modern cherry - Cat. ZE Upholstery: Fabric LF6 - Cat. B Trimmings: Self piping Standard: Buttons on the back included W. 200 D. 84 H. 80



Finish: MC - Modern cherry - Cat. ZE Upholstery: Fabric LJJ - Cat. B Trimmings: Self piping

LIXIS 5 SEATER SOFA

#### Art. 9452G

Finish: MC - Modern cherry - Cat. ZE Upholstery: Fabric LJJ - Cat. B Trimmings: Self piping Standard: Buttons on the back included W. 260 D. 84 H. 80

S



#### LIXIS 4 SEATER SOFA

Art. 9452F Finish: MC - Modern cherry - Cat. ZE Upholstery: Combination H49 LF6+AD2 - Cat. B Trimmings: Self piping Standard: Buttons on the back included W. 230 D. 84 H. 80



TRIO LAMP TABLE

Art.00TA143EV Smoked Glass top Metal base: powder coated Giove Brass color - V W. 55 D. 55 H. 60



LIXIS SOFA

Art. 9472F Finish: P3 - Moka - cat. ZA Upholstery: Fabric ANS – Cat. A Trimming: Self piping W. 230 D. 82 H. 80 SH. 51 AH. 80



ROMANO SOFA

Art. 0613F Upholstery: Fabric MA2 – Cat. C Standard: Loose cushions #CUS59 included W. 230 D. 100 H. 84



TRIO COFFEE TABLE

Art.00TA147EV Smoked Glass top Metal base: powder coated Giove Brass color - V W. 120 D. 70 H. 40



Art. 00TA142 W. 80 D. 80 H. 41 ELLIPSE

S



TRIO LAMP TABLE

Art. 00TA143 Marble top: Emperador light Metal base: Gold plated W. 55 D. 55 H. 60

Standard: Buttons on the back included

TRIO COFFEE TABLE

Marble top: Emperador dark Metal base: Gold plated



TRIO LAMP TABLE

Art. 00TA153 Finish: WE - Wengé - Cat. ZE Metal base: Gold plated W. 55 D. 55 H. 59,5







KLEPSIDRA CONSOLE

Art. 00CL27 Finish: WE - Wengé - Cat. ZE Metal base: Chrome W. 180 D. 43,5 H. 85



Art. 00CL38 Finish: WE - Wengé - Cat. ZE Metal base: Gold plated W. 180 D. 43,5 H. 85



PRIMA MIRROR

Art. 00SP72



**KLEPSIDRA CONSOLE** 

Art. 00CL37 Finish: WE - Wengé - Cat. ZE Metal base: Gold plated W. 180 D. 41,5 H. 75



GAUSS CONSOLE

Art. 00CL11 Finish: MC - Modern cherry - Cat. ZE Metal insert : Gold plated W. 140 D. 47,5 H. 89



TV BASE

Art. 00CR351

ELLIPSE

 $\mathcal{S}$ 



Finish: U4 - New silver leaf - Cat. ZH W. 140 D. 4,5 H. 110

TV STAND

Art. 00PT350 Finish: MC - Modern cherry - Cat. ZE W. 149 D. 15,5 H. 115





TV BASE

Art. 00CR350 Finish: MC - Modern cherry - Cat. ZE Standard: Metal tips leg W. 186,5 D. 55 H. 70



#### FOLD DOUBLE BED

Art. 00LT05 Upholstery: Fabric LFQ - Cat. B Standard: Tufting included Note: Mattress sizes 180 x 200 W. 228 D. 219 H. 150



KLEPSIDRA NIGHTSTAND

Art. 00CD27 Finish: MC - Modern cherry - Cat. ZE Metal base: Gold plated W. 55 D. 49 H. 63



Art. 00TE351 Finish: P3 – Moka – Cat. ZA Upholstery: Fabric LRW - Cat. B Optional: Quilted design on the headboard not included W. 120 D. 9,5 H. 150



#### VICTORIA BED

#### Art. 00LT350

Finishing: P3 – Moka – Cat. ZA Upholstery: Combination H69 – Cat. B Optional: Quilted design on the headboard not included Standard: metal tip legs included Note: Mattress sizes 180 x 200 W. 193 D. 216 H. 145



2 DRAWERS NIGHTSTAND

Art. 00CD350 Finish: P3 – Moka – Cat. ZA Standard: metal tip legs included W. 65 D. 44 H. 69



**KIBUR OTTOMAN** 

Art. 04550 Upholstery: Fabric LJK - Cat. B W. 51 D. 51 H. 50

ELLIPSE

S

### SINGLE HEADBOARD



#### LOOK SINGLE DRAWER NIGHTSTAND

Art. 00CD4005 Finish: P3 – Moka – Cat. ZA Standard: metal tip legs included W. 49 D. 41 H. 60



#### IDRA UPHOLSTERED BENCH

#### Art. 0189Q

Finish: MC - Modern cherry - Cat. ZE Upholstery: Fabric ACX - Cat. A Trimmings: D – Brassplated nails Standard: Tufted seat included W. 123 D. 47,5 H. 46,5

S





LOOK DRESSING TABLE

Art. 00ST4003 Finish: MC - Modern cherry - Cat. ZE Metal tips leg: Gold plated W. 140 D. 55 H. 80

#### LOOK DRESSING TABLE WITH SWIVEL MIRROR

Art. 00ST4004 Finish: MC - Modern cherry - Cat. ZE Metal tips leg: Gold plated W. 140 D. 55 H. 130



Art. 9850P W. 84 D. 90 H. 100



CHEST OF DRAWERS

Art. 00CO350 Finish: MC - Modern cherry - Cat. ZE Standard: Metal tips leg W. 152 D. 53 H. 86



CAVUS MIRROR

Art. 00SP31 Finish: B3 - Gold leaf - Cat. ZH W. 86 D. 5 H. 128



Art. 9192P

S

#### FORTUNA ARMCHAIR

Finish: P3 - Moka - Cat. ZA Upholstery: Fabric L5W - Cat. B Trimmings: Self piping Standard: Tufted back is included

#### DILETTA ARMCHAIR

Finish: WE - Wengé - Cat. ZE Upholstery: Fabric LFT - Cat. B Trimmings: Self piping W. 77 D. 86 H. 118,5



### GIUNONE ARMCHAIR

Art. 9790P Finish: P3 - Moka - Cat. ZA Upholstery: Combination H22 L64+L19 - Cat. B Trimmings: Self piping Standard: Buttons on the back included W. 94 D. 97 H. 86



#### SPLIT ARMCHAIR

Art. 9851P Finish: C1 - Walnut Upholstery: Fabric M70 - Cat. C Trimmings: Self piping W. 88 D. 80 H. 95

### SEVENSEDIE

Ellipse collection is a momentous step for Sevensedie in complete furnishings.

Sevensedie was born in 1965 when Diego Piva founded a workshop to build wooden seating. With passion and foresight its' reality asserted itself quickly in the furniture world.

Today to lead the company are three people with a long standing connection to the brand: Massimo, Federico and Luca. Bringing a breath of enthusiasm, the partners have boosted the production of chairs, combining the values that distinguish the company together with innovation.

Now they prepare to face a challenge which they have strongly desired: to offer complete furnishings, the ability to furnish every environment.





 $\bigcirc$ 

Via Ca' del Lago 11 37053 Cerea Verona, Italy

Ph. +39 0442 30 600 Fax +39 0442 32 02 80 sevensedie.com info@sevensedie.com